

Mashreq Global Balanced Fund

Fund Description

The fund targets total return by balancing income and capital growth through investments in fixed income and equity ETFs.

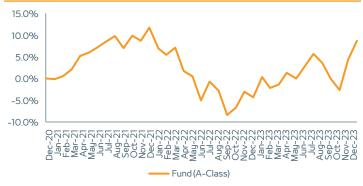
A Class 106.85

B Class **78.25**

C Class I Class 81.07 10.60

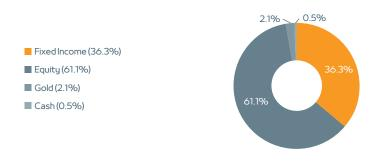
NAV at Dec 31, 2023

Performance Chart



*Cumulative Performance has been rebased as of 31st December 2020

Asset Allocation



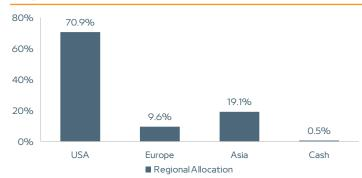
Fund Returns

	Fund (A-Class)	Fund (B-Class)	Fund (C-Class)	Fund (I-Class)
Monthly Return	4.16%	4.07%	4.07%	4.09%
YTD Return	13.60%	12.41%	12.41%	12.65%

Top ETFs

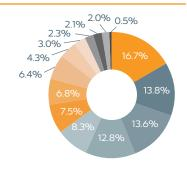
EDMUiShares MSCI USA ESG Enhanced ETF10.4%IMBSiShares US Mortgage Backed Securities ETF7.4%ISACiShares MSCI ACWIETF5.8%UPAiShares MSCI Japan ETF5.6%EIMIiShares MSCI Emerging Markets ETF5.2%LQDEiShares \$ Corp Bond ETF5.1%IDTLiShares MSCI Canada ETF3.8%			
IMBSiShares US Mortgage Backed Securities ETF7.4%ISACiShares MSCI ACWIETF5.8%UPAiShares MSCI Japan ETF5.6%EIMIiShares MSCI Emerging Markets ETF5.2%LQDEiShares \$ Corp Bond ETF5.1%IDTLiShares \$ Treasury Bond 20+ Year ETF3.8%CCAUiShares MSCI Canada ETF3.4%	CSPX	iShares S&P 500 ETF	18.6%
ISACiShares MSCI ACWIETF5.8%IJPAiShares MSCI Japan ETF5.6%EIMIiShares MSCI Emerging Markets ETF5.2%LQDEiShares \$ Corp Bond ETF5.1%IDTLiShares \$ Treasury Bond 20+ Year ETF3.8%CCAUiShares MSCI Canada ETF3.4%	EDMU	iShares MSCI USA ESG Enhanced ETF	10.4%
IJPAiShares MSCI Japan ETF5.6%EIMIiShares MSCI Emerging Markets ETF5.2%LQDEiShares \$ Corp Bond ETF5.1%IDTLiShares \$ Treasury Bond 20+ Year ETF3.8%CCAUiShares MSCI Canada ETF3.4%	IMBS	iShares US Mortgage Backed Securities ETF	7.4%
EIMIiShares MSCI Emerging Markets ETF5.2%LQDEiShares \$ Corp Bond ETF5.1%IDTLiShares \$ Treasury Bond 20+ Year ETF3.8%CCAUiShares MSCI Canada ETF3.4%	ISAC	iShares MSCI ACWI ETF	5.8%
LQDEiShares \$ Corp Bond ETF5.1%IDTLiShares \$ Treasury Bond 20+ Year ETF3.8%CCAUiShares MSCI Canada ETF3.4%	IJPA	iShares MSCI Japan ETF	5.6%
IDTLiShares \$ Treasury Bond 20+ Year ETF3.8%CCAUiShares MSCI Canada ETF3.4%	EIMI	iShares MSCI Emerging Markets ETF	5.2%
CCAU iShares MSCI Canada ETF 3.4%	LQDE	iShares \$ Corp Bond ETF	5.1%
	IDTL	iShares \$ Treasury Bond 20+ Year ETF	3.8%
IDTP iShares USD TIPS ETF 3.3%	CCAU	iShares MSCI Canada ETF	3.4%
	IDTP	iShares USD TIPS ETF	3.3%

Regional Allocation



Sectors

- Financial Services (16.7%)
- Technology (13.8%)
- Government (13.6%)
- Consumer Staples (12.8%)
- Communications (8.3%)Consumer Discretionary (7.5%)
- Diversified (6.8%)
- Industrial (6.4%)
- Energy (4.3%)
- Basic Materials (3.0%)
- Utilities (2.3%)
- Commodity (2.1%)
- Mortgage Securities (2.0%)
- Cash (0.5%)



Income Distribution

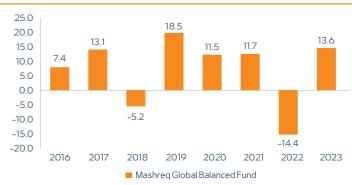
Year	Quarter	Payout ¹
2018	Q1 to Q4	4.80%
2019	Q1 to Q4	4.80%
2020	Q1 to Q4	4.00%
2021	Q1 to Q4	4.00%
2022	Q1 to Q4	5.00%
	Q1	1.25%
2023	Q2	1.25%
	Q3	1.25%
	Q4	1.25%

¹Future payouts are targets.

Mashreq Global Balanced Fund

المشرق 松 🛌 mashreq





Top Stocks (within the ETFs)

	Country	Sector
Apple	USA	Technology
Microsoft	USA	Technology
Alphabet (Google)	USA	Technology
Amazon	USA	Technology
Nvidia	USA	Technology
META (Facebook)	USA	Technology
Tesla	USA	Consumer Discretionary
Eli Lilly	USA	Health Care
Broadcom	USA	Technology
Berkshire Hathaway	USA	Diversified

Performance is based on BlackRock's model portfolios. BlackRock's Moderate Portfolio is used for the Mashreq Global Balanced Fund. Performance is based on USD total returns with income reinvested & net of total expense ratios but gross of transaction costs. The figures shown relate to past performance. Past performance is not a reliable indicator of current or future results and should not be the sole factor of consideration when selecting a product or strategy. Inception date for BlackRock's Moderate Model is 31/12/2014.

Fund Details

Launch Date	2 nd January 2018	
Fund Size	USD 25.3 million	
	AEDFXA3CN018 (A-Class: Accumulation)	
	AEDFXA3Cl018 (B-Class: Distribution)	
ISIN	AEDFXA03C232 (I-Class: Accumulation)	
	AEDFXA3Cl026 (C-Class: Distribution)	
Domicile	DIFC, Dubai	
Performance Fee	NIL	
Base Currency	USD	
Product Structure	Public Fund	
Target Income- 2023	5.0%	
	Class "GB A USD" USD 1 and Minimum incremental investment USD 1	
	Class "GB A AED" AED100 and Minimum incremental investment AED 10	
Minimum Subscription	Class "GB B USD" USD 1 and Minimum incremental investment USD 1	
	Class "GB B AED" Shares AED100 and Minimum incremental investment AED 10	
	Class "GB C USD" USD1 and Minimum incremental investment USD1	
	Class "GBIUSD" USD1 and Minimum incremental investment USD1	
	Class "GB AED" Shares AED 100 and Minimum incremental investment AED 10	

Auditor	Deloitte & Touche	
Custodian	First Abu Dhabi Bank	
Administrator	Apex Fund Services	
Valuation Date	Each UAE Business Day	
Subscription Fee	Up to 5%	
Management Fee	A=0.2%; B=1.0%; C=1.2%; I=0.5%	
Distribution Fee	A=0%;B=0.2%;C=0%; I=0.5%	
Redemptions Thresholds	USD 50 and AED 100	

Please visit <u>https://www.mashreqcapital.ae/en/home/stay-up-to-date/outlook/</u> link for Mashreq Capital's Quarterly Outlook. Please note with effect from 1st January 2018, all fees & charges mentioned above are subject to additional 5% Value Added Tax

Contact Us: +97144244618,

Email: MarketingTeam@mashreq.com,

Web: www.mashreqcapital.ae

Disclaimer: This document has been prepared based on the sources believed to be reliable solely for information purposes by Mashreq Capital (DIFC) Limited ("MC") in its capacity as the Fund Manager of the Fund. MC is incorporated in the Dubai International Financial Center ("DIFC") and regulated by the Dubai Financial Services Authority ("DFSA"). This document does not constitute investment advice, solicitation, any offer or personal recommendation by MC or any related MC entity (which includes for the purpose of this disclaimer, any employee, director, officer or representative of any MC entity), to bug or sell any security, product, service or investment, or to engage in or refrain from engaging in any transaction, including any jurisdiction where any such investment advice, solicitation, offer and/or personal recommendation would be contrary to any law or regulation in that jurisdiction. Certain assumptions may have been made in the analysis that resulted in any information, projection, results and/or returns detailed in this document.

No warranty or representation is made that any returns/results indicated would be achieved or that all assumptions in achieving these returns/results have been considered. Past performance is not necessarily indicative of future results. Neither MC nor any related entity warrants or represents the accuracy of the information provided herein and any view expressed in this note reflects the personal view of the analyst(s) and does not take account of any individual investors or bejoictives, financial situation or needs or the suitability of investments against your individual needs and risk tolerance. Investors are required to undertake their own assessment and seek appropriate financial, legal, tax and regulatory advice to determine whether any investment is appropriate for them in light of their experience, objectives, financial resources and other relevant circumstances. Neither MC nor any related entity accepts any liability whatsoever for any direct, indirect, consequential or any obligation to correct or update their own or opinion thereto. Neither MC nor any related entity accepts any liability whatsoever for any related entity besauce of MCQ arising from any use of this document and/or further communication in relation thereto. Neither MC nor any related entity bas any obligation to correct or update the information or opinions in this document and any opinion expressed is subject to change without notice. This document is disseminated primarily electronically, and, in some cases, in printed form.

Any terms in this document are indicative and do not constitute solicitation or an offer to sell to the public, whether on any particular terms or at all. This document is not intended to identify, represent or notify any conclusive terms and conditions of any transaction, or other material considerations do say transaction to the material considerations of any to say to say that that would or may be involved in undertaking any such transaction.

Prospective investors in the Fund must obtain and carefully read the Fund's most recent Prospectus as well as seek separate independent financial advice and prior to making an investment in the Fund to assess the suitability, lawfulness and risks involved. Prospective investors should be aware that investment in the Fund carries a significant degree of risk. The value of the investment and the income from it can fall as well as rise as the Fund are subject to investment risks, including the possible loss of the principal amount invested.

This information is not for distribution to general public and is intended for recipients only and may not be published, circulated or distributed in whole or part to any other person without the written consent of MC. Where this information is related to a Fund licensed to be marketed, it is directed to persons authorized to invest in the Fund and residing injurisdictions where the Fund / investment product is authorized for distribution or where no such authorized.

"Mashreq Capital's Mashreq Global Funds are managed and provided by Mashreq Capital] and utilise asset allocations provided by BlackRock. BlackRock does not provide any service or product to you and has not considered the suitability of its asset allocations against individual needs, objectives and risk tolerances for investors. As such, BlackRock's asset allocations do not constitute investment advice or an offer to sell or a solicitation of an offer to buy any securities.

iShares® and BlackRock® are registered trademarks of BlackRock, Inc. and its affiliates ("BlackRock") and are used under license. BlackRock is not affiliated with Mashreq Capital and therefore makes no representations or warranties regarding the advisability of investing in any product or service offered by Mashreq Capital]. BlackRock has no obligation or liability in connection with the operation, marketing, trading or sale of such product or service nor does BlackRock have any obligation or liability to any client or customer of Mashreq Capital].