# **Mashreq Global Conservative Fund**

NAV at Nov 30, 2021

#### **Fund Description**

A Class

B Class

I Class

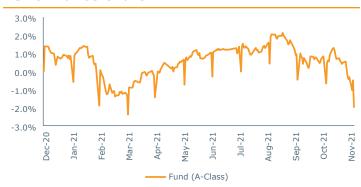
The fund targets income by investing in fixed income ETFs from across the world.

99.38

86.53

9.71

#### **Performance Chart**

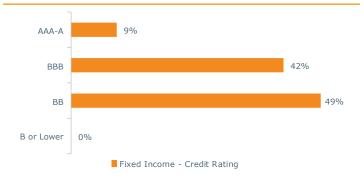


<sup>\*</sup>Performance has been rebased as of 31st December 2020

#### **Asset Allocation**

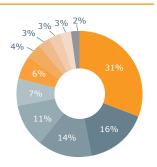


# **Fixed Income - Credit Rating**



## Sectors





#### **Fund Returns**

	Fund (A-Class)	Fund (B-Class)	Fund (I-Class)
<b>Monthly Return</b>	-1.30%	-1.39%	-1.37%
YTD Return	-1.97%	-2.90%	-2.72%

#### **Top ETFs**

SDHY iShares \$ Short Duration High Yield ETF 17% IEMB iShares JP Morgan \$ EM Bond Index ETF 16% IHYU iShares \$ High Yield Corp Bond ETF 16% DHYD iShares \$ High Yield Corp Bond ESG ETF 12% CNYB iShares China CNY Bond ETF 8% IEML iShares JP Morgan EM Local Gov Bond ETF 5% HYLD iShares Global High Yield Corporate Bond ETF 3% IDTM iShares \$ Treasury Bond 7-10 ETF 2%	_		
IEMB iShares JP Morgan \$ EM Bond Index ETF 16% IHYU iShares \$ High Yield Corp Bond ETF 16% DHYD iShares \$ High Yield Corp Bond ESG ETF 12% CNYB iShares China CNY Bond ETF 8% IEML iShares JP Morgan EM Local Gov Bond ETF 5% HYLD iShares Global High Yield Corporate Bond ETF 3% IDTM iShares \$ Treasury Bond 7-10 ETF 2%	EMCR	iShares JP Morgan \$ EM Corporate Bond ETF	21%
IHYU iShares \$ High Yield Corp Bond ETF 16%  DHYD iShares \$ High Yield Corp Bond ESG ETF 12%  CNYB iShares China CNY Bond ETF 8%  IEML iShares JP Morgan EM Local Gov Bond ETF 5%  HYLD iShares Global High Yield Corporate Bond ETF 3%  IDTM iShares \$ Treasury Bond 7-10 ETF 2%	SDHY	iShares \$ Short Duration High Yield ETF	17%
DHYD iShares \$ High Yield Corp Bond ESG ETF 12% CNYB iShares China CNY Bond ETF 8% IEML iShares JP Morgan EM Local Gov Bond ETF 5% HYLD iShares Global High Yield Corporate Bond ETF 3% IDTM iShares \$ Treasury Bond 7-10 ETF 2%	IEMB	iShares JP Morgan \$ EM Bond Index ETF	16%
CNYB iShares China CNY Bond ETF 8%  IEML iShares JP Morgan EM Local Gov Bond ETF 5%  HYLD iShares Global High Yield Corporate Bond ETF 3%  IDTM iShares \$ Treasury Bond 7-10 ETF 2%	IHYU	iShares \$ High Yield Corp Bond ETF	16%
IEML iShares JP Morgan EM Local Gov Bond ETF 5% HYLD iShares Global High Yield Corporate Bond ETF 3% IDTM iShares \$ Treasury Bond 7-10 ETF 2%	DHYD	iShares \$ High Yield Corp Bond ESG ETF	12%
HYLD iShares Global High Yield Corporate Bond ETF 3%  IDTM iShares \$ Treasury Bond 7-10 ETF 2%	CNYB	iShares China CNY Bond ETF	8%
IDTM iShares \$ Treasury Bond 7-10 ETF 2%	IEML	iShares JP Morgan EM Local Gov Bond ETF	5%
	HYLD	iShares Global High Yield Corporate Bond ETF	3%
WING iShares Fallen Angels High Yield ETF 1%	IDTM	iShares \$ Treasury Bond 7-10 ETF	2%
	WING	iShares Fallen Angels High Yield ETF	1%

## **Income Distribution**

Year	Quarter	Payout <sup>1</sup>
2018	Q1 to Q4	3.80%
2019	Q1 to Q4	2.60%
2020	Q1 to Q4	2.00%
2021	Q1 to Q4	4.00%
	Q1	1.00%
2022	Q2	1.00%
2022	Q3	1.00%
	Q4	1.00%

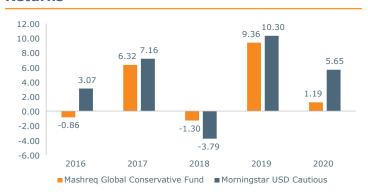
<sup>&</sup>lt;sup>1</sup> Future payouts are targets.



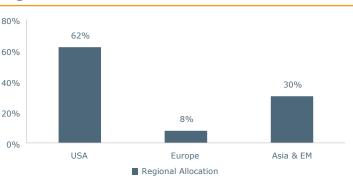
# BlackRock

# **Mashreg Global Conservative Fund**

#### Returns



### **Regional Allocation**



Performance is based on BlackRock's model portfolios. BlackRock's Income Portfolio is used for the Mashreq Global Conservative Fund. Performance is based on USD total returns with income reinvested & net of total expense ratios but gross of transaction costs. The figures shown relate to past performance. Past performance is not a reliable indicator of current or future results and should not be the sole factor of consideration when selecting a product or strategy. Inception date for BlackRock's Income Model is 31/10/2016.

#### **Fund Details**

Launch Date	2 <sup>nd</sup> January 2018
Fund Size	USD 8.9 million
	AEDFXA3CN000 (A-Class: Accumulation)
ISIN	AEDFXA3I000 (B-Class: Distribution)
	AEDFXA03C240 (I-Class: Accumulation)
Domicile	DIFC, Dubai
Performance Fee	NIL
Base Currency	USD
Product Structure	Public Fund
Target Income- 2021	4%

Average Credit Quality <sup>2</sup>	Investment Grade
Average Credit Rating <sup>2</sup>	BBB-
Auditor	Deloitte & Touche
Custodian	First Abu Dhabi Bank
Administrator	Apex Fund Services
Valuation Date	Each UAE Business Day
Subscription Fee	Up to 5%
Management Fee	A = 0.2%; B = 1.2%; I = 0.5%
<b>Distribution Fee</b>	A = 0%; B = 0%; I = 0.5%

<sup>&</sup>lt;sup>2</sup> Average Credit Quality and Rating are based on the Bloomberg Composite Credit Rating which sources ratings from S&P, Fitch, Moody's and DBRS for the Portfolio's fixed income securities where a rating is available. Some securities present in the Portfolio may not be rated by one of the aforementioned ratings agencies.

Please visit https://www.mashreqcapital.ae/capital/knowledge/monthly-outlook for Mashreq Capital's Monthly Market Outlook.

Please note with effect from 1st January 2018, all fees & charges mentioned above are subject to additional 5% Value Added Tax

Contact Us: Tel: +971 4 424 4618.

Email: MarketingTeam@mashreq.com,

**Web:** www.mashregcapital.ae

Disclaimer: This document has been prepared based on the sources believed to be reliable solely for information purposes by Mashreq Capital (DIFC) Limited ("MC") in its capacity as the Fund Manager of the Fund. MC is incorporated in the Dubai International Financial Center ("DIFC") and regulated by the Dubai Financial Services Authority ("DFSA"). This document does not constitute investment advice, solicitation, any offer or personal recommendation by MC or any related MC entity (which includes for the purpose of this disclaimer, any employee, director, officer or representative of any MC entity), to buy or sell any security, product, service or investment, or to engaging in any transaction, including any jurisdiction where any such investment advice, solicitation, offer and/or personal recommendation would be contrary to any law or regulation in that jurisdiction. Certain assumptions may have been made in the analysis that resulted in any information, projection, results and/or returns detailed in this document.

No warranty or representation is made that any returns/results indicated would be achieved or that all assumptions in achieving these returns/results have been considered. Past performance is not necessarily indicative of future results. Neither MC nor any related entity warrants or represents the accuracy of the information provided herein and any view expressed in this note reflects the personal view of the analyst(s) and does not take account of any individual investor's objectives, financial investors are required to undertake their own assessment and seek appropriate financial, legal, tax and regulatory advice to determine whether any investment is appropriate for them in light of their experience, objectives, financial resources and other relevant circumstances. Neither MC nor any related entity accepts any liability whatsoever for any direct, indirect, consequential or any other category of loss (except where there is gross negligence or willful misconduct on part of MC) arising from any use of this document and/or further communication in relation thereto. Neither MC nor any related entity has any obligation to correct or update the information or opinions in this document and any opinion expressed is subject to change without notice. This document is disseminated primarily electronically, and, in some cases, in printed form.

Any terms in this document are indicative and do not constitute solicitation or an offer to sell to the public, whether on any particular terms or at all. This document is not intended to identify, repre or notify any conclusive terms and conditions of any transaction, or other material considerations or any possible risk, direct or indirect that would or may be involved in undertaking any such transaction. Prospective investors in the Fund must obtain and carefully read the Fund's most recent Prospectus as well as seek separate independent financial advice and prior to making an investment in the Fund to assess the suitability, lawfulness and risks involved. Prospective investors should be aware that investment in the Fund carries a significant degree of risk. The value of the investment and the income from it can fall as well as rise as the Fund are subject to investment risks, including the possible loss of the principal amount invested.

This information is not for distribution to general public and is intended for recipients only and may not be published, circulated or distributed in whole or part to any other person without the written consent of MC. Where this information is related to a Fund licensed to be marketed, it is directed to persons authorized to invest in the Fund and residing in jurisdictions where the Fund / investment product is authorized for distribution or where no such authorization is required.

iShares® and BlackRock® are registered trademarks of BlackRock, Inc. and its affiliates ("BlackRock") and are used under license. Mashreq Global Funds are managed and provided by MC and utilise asset allocations provided by BlackRock. BlackRock does not provide any service or product to you and has not considered the suitability of its asset allocations against individual needs, objectives and risk tolerances for investors. As such, BlackRock's asset allocations do not constitute investment advice or an offer to sell or a solicitation of an offer to buy any securities

BlackRock is not affiliated with MC and therefore makes no representations or warranties regarding the advisability of investing in any product or service offered by MC. BlackRock has no obligation or liability in connection with the operation, marketing, trading or sale of such product or service nor does BlackRock have any obligation or liability to any client or customer of MC."

Office address: Mashreq Capital (DIFC) Ltd, Al Fattan Currency House, Tower 1, Floor 1, Office 111, Dubai, UAE