MASHREQ AL ISLAMI INCOME FUND (SUKUK FUND)





Monthly Factsheet

NAV at Oct 31, 2024









B shares

DI shares

DA shares

DI AED shares

DA AED shares

Fund Description

The investment objective of the Mashreq Al-Islami Income Fund (Sukuk Fund) is to provide Shareholders with Shariah compliant returns. The Fund will only invest in Shariah compliant fixed income securities approved by the Shariah Supervisory Board. The Fund's return objective will be to achieve annual net returns above the market return as represented by a generally accepted index over the life of the Fund.

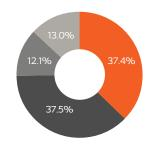
Income Distribution - DI share class

Year	Quarter	Payout ¹
2019	Q1 to Q4	5.00%
2020	Q1 to Q4	5.00%
2021	Q1 to Q4	4.50%
2022	Q1 to Q4	4.50%
2023	Q1 to Q4	4.50%
	Q1	1.25%
2024	Q2	1.25%
2024	Q3	1.25%
	Q4	1.25%

¹Future payouts are targets.

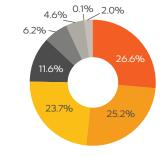
Maturity Profile

- 0-5 yrs (37.4%)
- 5-10 yrs (37.5%)
- 10-20 yrs (12.1%)
- 20+ yrs (13.0%)



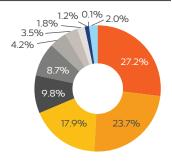
Industry Allocation

- Financial (26.6%)
- Sovereign (25.2%)
- Government Related Entity (23.7%)
- Utilities (11.6%)
- TMT (6.2%)
- Real Estate (4.6%)
- Oil & Gas (0.1%)
- Cash (2.0%)



Regional Allocation

- Saudi Arabia (27.2%)
- United Arab Emirates (23.7%)
- Oman (17.9%)
- Turkey (9.8%)
- Bahrain (8.7%)
- United States (4.2%)
- Egypt (3.5%)
- Kuwait (1.8%)
- Pakistan (1.2%)
- Malaysia (0.1%)
- Cash (2.0%)



Performance Chart²



 2 Performance has been rebased as of 21st July, 2013

Fund Returns

	MTD	YTD	1 Year	3 Years	5 Years	SI
MAIIF B Shares	-1.0%	3.9%	11.2%	-1.8%	1.8%	89.0%
MAIIF DI Shares	-1.1%	3.2%	10.3%	-4.1%	-2.1%	20.9%
MAIIF DA Shares	-1.1%	3.2%	10.3%	-4.1%	-2.1%	20.8%
MAIIF DI AED Shares	-1.1%	3.2%	10.3%	-4.1%	-	-2.4%
MAIIF DA AED Shares	-1.1%	3.2%	10.3%	-4.1%	-	-4.0%
MAIIF C Shares	-1.0%	3.9%	11.2%	-1.7%	-	-3.8%
Benchmark*	-1.3%	3.7%	9.4%	1.0%	10.2%	115.7%
	2018	2019	2020	2021	2022	2023
MAIIF B Shares	0.2%	10.2%	4.0%	-1.6%	-9.8%	5.4%
MAIIF DI Shares	-0.8%	9.3%	1.9%	-2.3%	-10.5%	4.6%
MAIIF DA Shares	-0.8%	9.3%	3.2%	-2.3%	-10.5%	4.6%

Fund Statistics

Average Coupon	6.2
Average Credit Rating	BBB-
Average Maturity (Years)	6.0
Average Yield	5.8
Modified Duration	4.5
CAGR Since Inception (B share class)	4.2%

	B Shares	DI Shares	DA Shares	DI AED Shares
Volatility 1 year	2.4%	2.4%	2.4%	2.4%
Volatility 3 years	9.6%	5.4%	5.4%	5.8%
Sharpe Ratio - 1 year	2.9	2.5	2.5	2.5
Sharpe Ratio - 3 years	-0.6	-1.5	-1.5	-1.4

Top Holdings

Emirate of Sharjah	7.7%
Mazoon Assets Company	7.7%
Kingdom of Bahrain	6.6%
GreenSaif Pipelines	6.6%
Abu Dhabi Islamic Bank	6.2%

Note - Effective September 2024, the benchmark has been changed to the Bloomberg Global Aggregate USD Sukuk Index. For periods prior to the inception of this index on January 1st, 2019, a market proxy is used.

SI: Since Inception, MTD: Month to Date, YTD: Year to Date, CAGR: Compounded Annual Growth Rate

MASHREQ AL ISLAMI INCOME FUND (SUKUK FUND)





Monthly Factsheet

Monthly Performance (%)

	Jan	Feb	Mar	Арг	May	Jun	Jul	Aug	Sep	Oct	Nov	Dec	Total
BShares													
2024	-0.8	0.1	0.6	-1.5	1.3	0.5	1.4	1.9	1.4	-1.0	-		3.9
2023	2.2	-1.1	0.9	0.9	-0.6	0.2	-0.1	-0.5	-1.7	-1.7	3.5	3.4	5.4
2022	-2.0	-1.2	-1.3	-2.2	-0.9	-1.9	0.8	0.3	-4.1	-1.8	4.0	0.3	-10.1
2021	0.7	-0.5	-0.9	1.3	-2.4	0.2	0.3	0.5	-0.5	0.3	-0.9	0.4	-1.6
2020	1.0	-0.4	-8.3	0.4	2.5	2.4	2.6	1.0	-0.2	0.5	1.9	1.1	4.4
2019	1.2	1.0	1.0	0.9	0.7	1.3	1.4	1.7	-0.4	0.2	0.3	0.5	9.8
2018	0.1	-0.5	0.0	-0.3	-0.3	-0.2	0.9	-0.5	0.8	0.0	0.1	0.1	0.2
2017	0.8	0.8	0.5	1.0	0.5	-0.3	0.3	0.6	0.3	0.2	-0.5	0.4	4.5 3.7
2016	-0.4	1.0	0.6	0.6	0.0	0.8	0.9	0.7	0.0	0.2	-1.2	0.5	3.7
2015	1.2	0.6	-0.3	0.9	0.2	-0.6	0.6	-0.5	0.1	0.5	-0.7	0.1	1.9
2014	0.1	1.9	0.8	0.2	0.7	0.1	1.0	0.9	0.0	-0.1	1.1	-0.6	6.0
2013	0.2	0.5	-0.1	1.6	-0.5	-4.5	2.4	-1.0	1.7	1.6	0.0	0.3	2.2
2012	0.8	1.1	1.1	0.5	1.1	1.5	1.8	0.8	0.4	1.6	0.9	0.9	12.6
2011	1.8	-0.7	2.2	1.7	2.1	-0.1	0.8	-0.6	-1.2	1.5	-1.5	1.7	7.8
2010	0.0	-0.9	4.1	0.7	-1.9	0.9	1.9	1.5	1.9	0.7	-0.9	1.0	8.9
2009	_	_	_	_	_	0.0	-1.5	2.1	3.3	3.4	1.0	-2.5	5.8
DI Shares													
2024	-0.9	0.1	0.6	-1.6	1.2	0.5	1.3	1.8	1.4	-1.1	_	_	3.2
2023	2.2	-1.2	0.8	0.8	-0.6	0.1	-0.2	-0.5	-1.7	-1.8	3.4	3.4	4.6
2022	-2.0	-1.3	-1.4	-2.2	-1.0	-1.9	0.7	0.2	-4.2	-1.9	3.9	0.2	-10.8
2021	0.6	-0.6	-1.0	1.3	-2.5	0.1	0.2	0.4	-0.5	0.2	-1.0	0.4	-2.3
2020	0.9	-0.4	-8.4	0.3	2.4	2.3	2.6	0.9	-0.3	-0.8	1.9	1.0	2.4
2019	1.1	1.0	0.9	0.9	0.6	1.3	1.3	1.7	-0.5	0.1	0.2	0.4	8.9
2018	0.0	-0.6	-0.1	-0.4	-0.4	-0.3	0.8	-0.6	0.7	-0.1	0.0	0.0	-0.8
2017	0.7	0.7	0.4	0.9	0.5	-0.4	0.3	0.5	0.2	0.1	-0.6	0.3	3.5
2016	-0.4	0.9	0.5	0.5	-0.1	0.7	0.8	0.6	-0.1	0.1	-1.2	0.4	2.7
2015	1.1	0.5	-0.4	0.8	0.1	-0.7	0.5	-0.6	0.0	0.4	-0.8	0.0	0.9
2014	0.0	1.8	0.7	0.8	0.6	0.0	0.9	0.8	-0.1	-1.8	2.7	-0.7	5.1
2013	0.1	0.4	-0.1	1.5	-0.5	-4.6	2.3	-1.1	1.6	1.6	-0.1	0.2	1.2
2012	- 0.1	- 0.4	-0.1	- 1.5	-0.5	-4.0	2.5	-1.1	- 1.0	1.0	-0.1	0.7	0.7
DA Shares												0.7	0.7
2024	-0.9	0.1	0.6	-1.6	1.2	0.5	1.3	1.8	1.4	-1.1		_	3.2
2023	2.2	-1.2	0.8	0.8	-0.6	0.5	-0.2	-0.5	-1.7	-1.1 -1.8	3.4	3.4	4.6
2023		-1.2 -1.3		-2.2	-0.6 -1.0	-1.9	0.7	-0.5 0.2	-1./ -4.2		3.4	0.2	
2022	-2.0	-1.3 -0.6	-1.4		-1.0 -2.5	0.1	0.7	0.2	-4.2 -0.5	-1.9 0.2	-1.0	0.2	-10.8 -2.3
	0.6		-1.0	1.3									
2020 2019	0.9	-0.4 1.0	-8.4	0.3	2.4	2.3 1.3	2.6	0.9	-0.3	-0.8	1.9 0.2	1.0	2.4
	1.1		0.9		0.6		1.3	1.7	-0.5	0.1		0.4	8.9
2018	0.0	-0.6	-0.1	-0.4	-0.4	-0.3	0.8	-0.6	0.7	-0.1	0.0	0.0	-0.8
2017	0.7	0.7	0.4	0.9	0.5	-0.4	0.3	0.5	0.2	0.1	-0.6	0.3	3.5
2016	-0.4	0.9	0.5	0.5	-0.1	0.7	0.8	0.6	-0.1	0.1	-1.2	0.4	2.7
2015	1.1	0.5	-0.4	0.8	0.1	-0.7	0.5	-0.6	0.0	0.4	-0.8	0.0	0.9
2014	0.0	1.8	0.7	0.1	0.6	0.0	0.9	0.8	-0.1	-0.2	1.0	-0.7	5.0
2013	-	-	-	-	-	-	-1.4	-1.1	1.6	1.6	-0.1	0.2	0.8
DI AED Shares													
2024	-0.9	0.0	0.6	-1.5	1.2	0.5	1.3	1.8	1.4	-1.1			3.2
2023	2.2	-1.2	0.8	0.8	-0.6	0.1	-0.2	-0.5	-1.8	-1.8	3.4	3.4	4.6
2022	-2.0	-1.3	-1.4	-2.2	-1.0	-1.9	0.7	0.2	-4.2	-1.9	3.9	0.2	-10.8
2021	0.6	-0.6	-1.0	1.3	-2.5	0.1	0.2	0.4	-0.5	0.2	-1.0	0.4	-2.3
2020	0.9	-0.4	-8.4	0.3	2.4	2.3	2.6	0.9	-0.3	-0.8	1.9	1.0	2.4
2019		_	_	_	_	_	_	_	_	_	_	0.3	0.3

Fund Details


Share	Currency	ISIN	Туре	Bloomberg Ticker	Lipper ID	Minimum Subscription	Additional Subscription	Minimum Subscription	Additional Subscription			Fees			Redemption
Class				Пскег			SD	Al	ED	Management	Distribution	Performance	Subscription	Redemption	thresholds
DA	USD	AEDFXA1W2ZD7	Accumulation	BADISDI UH	68222182	100	100	-	-	1.00%	0.50%				
DA	AED	AEDFXA03C000	Accumulation	BADISDA UH	68583734	-	-	1,000	100	1.00%	0.50%		Upto 5%		Minimum
D	USD	AEDFXA1T6483	Income	BADISID UH	68200829	100	100	-	-	1.00%	0.50%	NIL	Upto 5%		redemption
D	AED	AEDFXA03C018	Income	BADIDUI UH	68583733	-	-	1,000	100	1.00%	0.50%	INIL		NIL	amount of USD 50 and
В	USD	AEDFXA1T6467	Accumulation	BADISIN UH	68121746	500,000	100,000	-	-	0.75%	0.00%		Upto 2%	1	AED 100
С	USD	AEDFXA1T6475	Accumulation	BADISIC UH	68602684	100	100	-	-	0.70%	0.00%				

Fund size	USD 77.65 million
Fund Type	Shariah Compliant Open Ended Fund.
Inception Date	June 09,2009
Domicile	DIFC, Dubai
Regulator	The Dubai Financial Services Authority (DFSA)
Currency	USD
Benchmark	Bloomberg Global Agg USD Sukuk Unh USD (Ticker 137338US)
Fund Manager	Mashreq Capital (DIFC) Limited

Registrar and Transfer Agent	Apex Fund Services (Dubai) Ltd.
Custodian	Deutsche Bank
Auditor	Deloitte LLP
Valuation date	The Valuation Date will be the close of business (UAE time) at each Business Day.
Dealing date (Subscription/Redemption)	Each Business Day
Notice Periods (Subscription/Redemption)	At least two Business Days prior to the desired Subscription/Redemption Date
Mashreq Capital's Quarterly Outlook.	Proceed to the following link

^{*}Kindly be advised that effective from 1st January 2018, all of the above mentioned fees and charges will be subject to an additional 5% Value Added Tax.

^{*}Please be informed that our business days are Monday to Friday unless the UAE Ministry of Labour or the DIFC Authority announce that such a day will be a holiday in the DIFC and, in relation to a particular Sub-Fund, such other place or places as may be specified in the relevant Annex.



MarketingTeam@mashreq.com



Disclaimer: This document has been prepared based on the sources believed to be reliable solely for information purposes by Mashreq Capital (DIFC) Limited ("MC") in its capacity as the Fund Manager of the Fund. MC is incorporated in the Dubai International Financial Center ("DIFC") and regulated by the Dubai Financial Services Authority ("DFSA"). This document does not constitute investment advice, solicitation, any offer or personal recommendation by MC or any related MC entity (which includes for the purpose of this disclaimer, any employee, director, officer or representative of any MC entity), to buy or sell any security, product, service or investment, or to engage in or refrain from engaging in any transaction, including any jurisdiction westment advice, solicitation, offer and/or personal recommendation would be contrary to any law or regulation in that jurisdiction. Certain assumptions may have been made in the analysis that resulted in any information, projection, results and/or returns detailed in this document.

No warranty or representation is made that any returns/results indicated would be achieved or that all assumptions in achieving these returns/results have been considered. Past performance is not necessarily indicative of future greater to the personal view of the angular title part of the personal view of the angular title part of the personal view of the angular title part of the personal view of the angular title part of the personal view of the angular title part of the personal view of the personal view of the angular title part of the personal view of the angular title part of the personal view of the angular title part of the personal view of the angular title part of the personal view of the angular title part of the personal view of the personal view of the angular title part of the personal view of the personal view of the angular title part of the personal view of the angular title part of the personal view of the angular title part of the personal view of the angular title part of

No warranty or representation is made that any returns/results indicated would be achieved or that all assumptions in achieving these returns/results have been considered. Past performance is not necessarily indicative of future results. Neither MC nor any related entity warrants or represents the accuracy of the information provided herein and any view expressed in this note reflects the personal view of the analystics) and does not take account of any individual investors objectives, financial situation or needs or of the suitability of investments against upour individual needs and risk tolerance. Investors are required to undertake their own assessment and seek appropriate financial, legal, tax and regulatory advice to determine whether any investment is appropriate for them in light of their experience, objectives, financial resources and other relevant circumstances. Neither MC nor any related entity accepts any liability whatsoever for any direct, indirect, consequential or any other category of loss (except where there is gross negligence or willful misconduct on part of MC) arising from any use of this document and/or further communication in relation theretos. Neither MC nor any related entity has any obligation to correct or update the information or opinions in this document and any opinion expressed is subject to change without notice. This document is disseminated primarily electronically, and, in some cases, in printed form.

Any terms in this document are indicative and do not constitute solicitation or an offer to sell to the public, whether on any particular terms or at all. This document is not intended to identify, represent or notify any conclusive terms and conditions of any transaction, or other material considerations or any possible risk, direct or indirect that would or may be involved in undertaking any such transaction.

Prospective investors in the Fund must obtain and carefully read the Fund's most recent Prospectus as well as seek separate independent financial advice and prior to making an investment in the Fund to assess the suitability, lawfulness and risks involved. Prospective investors should be aware that investment in the Fund carries a significant degree of risk. The value of the investment and the income from it can fall as well as rise as the Fund are subject to investment risks, including the possible loss of the principal amount invested.

This information is not for distribution to general public and is intended for recipients only and may not be published, circulated or distributed in whole or part to any other person without the written consent of MC. Where this information is related to a Fund licensed to be marketed, it is directed to persons authorized to invest in the Fund and residing injurisdictions where the Fund / investment product is authorized for distribution or where no such authorization is required.