

# Mashreq MENA Fixed Income Fund

NAV at May 31, 2022

### **Fund Description**

The Fund's strategy is to generate a total return by identifying attractive fixed and floating rate income securities from the MENA region. For diversification, the Fund will selectively consider investments outside of the MENA region. The Fund is actively managed to align its strategy to changing macro and monetary trends.

AA Shares BI USD Shares | BI AED Shares | CA USD Shares

### **Income Distribution**

Year	Quarter	Payout <sup>1</sup>
2021	Q1 to Q4	5.00%
	Q1	1.25%
2022	Q2	1.25%
2022	Q3	1.25%
	Q4	1.25%

<sup>&</sup>lt;sup>1</sup> Future payouts are targets.

### Performance Chart<sup>2</sup>

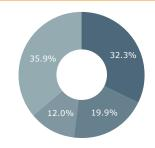


<sup>\*</sup> Performance has been rebased as of 31st December, 2012

### **Maturity Profile**



- 0-5 Years (32.3%) ■ 5-10 Years (19.9%)
- 10-20 Years (12.0%)
- 20+ Years (35.9%)



### Returns<sup>2</sup>

Statistics<sup>2</sup> Average Coupon

Average Credit rating

Average Maturity

Modified Duration

1 year Volatility

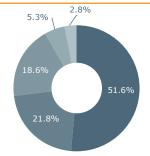
3 years Volatility

Average Yield

	MTD	YTD	1 Year	3 Years	5 Years	SI
AA Shares	-0.5%	-9.0%	-7.9%	6.8%	12.2%	69.8%
BI USD Shares	-0.6%	-9.3%	-8.5%	-	-	-9.6%
BI AED Shares	-0.6%	-9.3%	-8.5%	-	-	-9.6%
CA USD Shares	-0.5%	-9.0%	-7.8%	-	-	-7.5%
Benchmark	0.1%	-8.3%	-6.5%	5.5%	12.6%	119.8%
	2016	2017	2018	2019	2020	2021
Fund	4.6%	9.3%	-3.5%	13.1%	11.9%	-1.8%
Benchmark	5.1%	4.9%	-0.2%	13.2%	6.9%	1.1%

# **Industry Allocation**

- Government Related Entities (51.6%)
- Financial Services (21.8%)
- Sovereign (18.6%)
- Chemicals (5.3%)
- Cash (2.8%)





2.5% 2.8%

22 6%

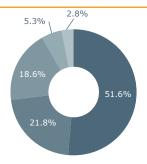
2.9%

3.6%

4.1%

## **Regional Allocation**

- United Arab Emirates (22.6%)
- Oman (21.9%)
- Kuwait (12.6%)
- Bahrain (9.5%)
- Qatar (6.1%) Saudi Arabia (5.7%)
- Morocco (5.7%)
- Indonesia (4.1%)
- Egypt (3.6%)
- Mexico (2.9%)
- Brazil (2.5%)
- Cash (2.8%)



# Sharpe Ratio - 3 years **Top Holdings**

Sharpe Ratio - 1 year

- I	
Oman Government Bond	9.7%
DP World Bond	7.8%
Qatar Energy Bond	6.1%
Saudi Aramco Bond	5.7%
OCP Bond	5.7%

<sup>&</sup>lt;sup>2</sup> Performance before December 23, 2020 is based on the track record of the Makaseb Income Fund (ISIN = BH000A0J3RR6). Makaseb Income Fund's public track record dates from 2006 -2021. Mashreq MENA Fixed Income Fund follows the same strategy as the Makaseb Income Fund. Both funds have the same fund manager Mashreq Capital.

6.1

BBB-

14.2

6.8

7.3

4.4%

11.6%

-2.5

0.3



# Mashreq MENA Fixed Income Fund

### Monthly Performance (%)<sup>2</sup>

	Jan	Feb	Mar	Apr	May	Jun	Jul	Aug	Sep	Oct	Nov	Dec	Total
MFI AA USD													
2022	-3.0	-2.1	0.0	-3.7	-0.5	-	-	-	-	-	-	-	-9.0
2021	-1.9	-1.6	-1.0	0.4	1.1	0.9	0.6	0.5	-0.9	0.2	-1.8	1.7	-1.8
2020	1.7	0.5	-12.9	0.3	6.0	4.4	5.2	0.4	-1.4	0.1	3.9	4.7	11.9
2019	1.8	1.3	1.1	1.3	0.4	1.9	1.7	1.6	-0.3	0.4	0.7	0.7	13.1
2018	0.5	-1.1	-0.1	-0.8	-1.5	-0.8	1.0	-0.5	0.5	-0.7	-0.6	0.3	-3.5
2017	1.7	1.5	0.5	1.3	1.1	-0.6	1.2	0.5	0.3	0.8	0.0	0.5	9.3
2016	-1.2	1.2	1.4	0.8	0.1	1.0	1.2	1.4	0.2	-0.3	-2.1	0.9	4.7
2015	1.0	0.7	-0.2	1.0	0.4	-0.2	0.7	-0.8	-0.2	0.8	-1.1	-0.2	1.9
2014	0.0	2.1	0.7	0.3	1.7	-0.5	-0.1	0.7	-0.2	-0.9	0.9	-1.0	3.9
2013	1.8	0.3	0.0	2.1	0.1	-4.3	1.8	-1.5	2.5	2.1	-0.2	0.8	5.5
2012	1.8	2.1	2.0	0.2	-1.0	1.8	2.9	1.1	1.4	3.1	0.6	1.7	19.9
2011	0.9	-1.4	1.5	2.8	1.1	-0.8	1.9	-0.4	-4.6	2.5	-2.9	1.0	0.9
2010	1.2	-1.0	6.1	-0.4	-3.3	2.8	2.1	3.3	1.0	1.3	-2.0	1.1	12.1
2009	-7.1	-4.3	2.6	3.5	4.5	0.8	3.0	2.1	6.2	2.0	0.0	-2.9	10.4
2008	-1.0	-0.8	-0.3	0.2	0.2	0.1	0.3	-0.5	-3.7	-6.7	-9.8	-1.4	-21.6
2007	0.9	0.1	0.0	0.2	0.3	0.4	-0.6	0.7	0.6	0.6	-0.4	0.6	2.1
2006	-	-	-	-0.4	-0.1	-0.6	0.0	-0.1	0.2	0.7	0.8	0.1	0.5
MFI BI USD													
2022	-3.0	-2.1	-0.1	-3.7	-0.6	-	-	-	-	-	-	-	-9.3
2021	0.1	-1.6	-1.0	0.4	1.0	0.9	0.6	0.5	-0.9	0.1	-1.9	1.6	-0.3
MFI BI AED													
2022	-3.0	-2.1	-0.1	-3.7	-0.6	-	-	-	-	-	-	-	-9.3
2021	0.1	-1.6	-1.0	0.4	1.0	0.9	0.6	0.5	-0.9	0.1	-1.9	1.6	-0.3

### **Fund Details**

Fund size	USD 40.33 million
Fund Type	Open Ended Fund
Inception Date	December 23, 2020
Domicile Domicile	DIFC, Dubai
Currency	USD
Benchmark	JP Morgan MECI Index
Fund Manager	Mashreq Capital (DIFC) Limited
Administrator & Transfer Agent	
Custodian	First Abu Dhabi Bank PJSC
Auditor	Deloitte & Touche, Dubai
Valuation Day	Each Business Day
Dealing Day (Subscription/ Redemption)	Each Business Day
	AEDFXA03C166 in respect of Class "MFI AA AED" Shares
	AEDFXA03C174 in respect of Class "MFI AA USD" Shares
	AEDFXA03C182 in respect of Class "MFI BA AED" Shares
ISIN	AEDFXA03C190 in respect of Class "MFI BA USD" Shares
	AEDFXA03C208 in respect of Class "MFI BI AED" Shares
	AEDFXA03C216 in respect of Class "MFI BI USD" Shares
	AEDFXA03C224 in respect of Class "MFI CA USD" Shares
	The minimum initial subscription and holding amount is:
Minimum Subscription	USD 100,000 in respect of the Class "MFI AA USD". Additional subscriptions may be made in increments of USD 1,000.
	AED 350,000 in respect of the Class "MFI AA AED". Additional
	subscriptions may be made in increments of AED 5,000.
	USD 1 in respect of the Class "MFI BA USD", "MFI BI USD" and "MFI CA USD" Share. Additional subscriptions may be made in increments of USD 1.
	AED 350,000 in respect of the Class "MFI AA AED". Additional subscriptions may be made in increments of AED 5,000.
	AED 100 in respect of the Class "MFI BA AED" and Class "MFI BI AED" Shares. Additional subscriptions may be made in increments of AED 10.

Subscription Fee	Up to 3% in respect of Class "MFI AA USD", "MFI AA AED", "MFI BA USD", "MFI BA AED", "MFI BI USD" and "MFI BI AED" Shares
	Up to 2% in respect of Class "MFI CA USD" Shares
Performance Fee	NIL
	0.85% p.a.in respect of Class "MFI AA USD" and "MFI AA AED" Shares
Management Fee	1.00% p.a. in respect of Class <code>"MFI BA USD"</code> , <code>"MFI BA AED"</code> , <code>"MFI BI USD"</code> and <code>"MFI BI AED"</code> Shares
	0.70% p.a. in respect of Class "MFI CA USD" Shares
Distribution Fee	0% in respect of Class "MFI AA USD", "MFI AA AED" and "MFI CA USD" Shares
	0.5% in respect of Class "MFI BA USD", "MFI BA AED", "MFI BI USD" and "MFI BI AED" Shares
Redemption Fee	Up to 3% within first 3 months; 2% within 3-6 months; 1% 6-12 months in respect of Class "MFI AA USD", "MFI AA AED", "MFI BA USD", "MFI BA AED", "MFI BI USD" and "MFI BI AED" Shares
	0% in respect of Class "MFI CA USD" Shares
Notice Periods	2 Business Days each for Subscriptions & Redemptions
Bloomberg	MAKAINC UH in respect of Class "MFI AA USD" Shares
	MAMFIBA UH in respect of Class "MFI BI AED" Shares
Ticker	MAMFIBU UH in respect of Class "MFI BI USD" Shares
	MAMFICA UH in respect of Class "MFI CA USD" Shares

Please visit https://www.mashreqcapital.ae/capital/knowledge/monthly-outlook for Mashreq Capital's Monthly Market Outlook. Please note with effect from 1st January 2018, all fees & charges mentioned above are subject to additional 5% Value Added Tax

**Contact Us: Tel:** +971 4 424 4618 **Email:** MarketingTeam@mashreq.com **Web:** www.mashreqcapital.ae

Disclaimer: This document has been prepared based on the sources believed to be reliable solely for information purposes by Mashreq Capital (DIFC) Limited ("MC") in its capacity as the Fund Manager of the Fund. MC is incorporated in the Dubai International Financial Center ("DIFC") and regulated by the Dubai Financial Services Authority ("DFSA"). This document does not constitute investment advice, solicitation, any offer or personal recommendation by MC or any related MC entity (which includes for the purpose of this disclaimer, any employee, director, officer or representative of any MC entity), to buy or sell any security, product, service or investment, or to engage in or refrain from engaging in any transaction, including any jurisdiction where any such investment advice, solicitation, offer and/or personal recommendation would be contrary to any law or regulation in that jurisdiction. Certain assumptions may have been made in the analysis that resulted in any information, projection, results and/or returns detailed in this document.

No warranty or representation is made that any returns/results indicated would be achieved or that all assumptions in achieving these returns/results have been considered. Past performance is not necessarily indicative of future results. Neither MC nor any related entity warrants or represents the accuracy of the information provided herein and any view expressed in this note reflects the personal view of the analyst(s) and does not take account of any individual investor's objectives, financial situation or needs or the suitability of investments against your individual needs and risk tolerance. Investors are required to undertake their own assessment and seek appropriate financial, legal, tax and regulatory advice to determine whether any investment is appropriate for them in light of their experience, objectives, financial resources and other relevant circumstances. Neither MC nor any related entity has any obligation to correct or update the information or opinions in thi

Prospective investors in the Fund must obtain and carefully read the Fund's most recent Prospectus as well as seek separate independent financial advice and prior to making an investment in the Fund to assess the suitability, lawfulness and risks involved. Prospective investors should be aware that investment in the Fund carries a significant degree of risk. The value of the investment and the income from it can fall as well as rise as the Fund are subject to investment risks, including the possible loss of the principal amount invested.

This information is not for distribution to general public and is intended for recipients only and may not be published, circulated or distributed in whole or part to any other person without the written consent of MC. Where this information is related to a Fund licensed to be marketed, it is directed to persons authorized to invest in the Fund and residing in jurisdictions where the Fund / investment product is authorized for distribution or where no such authorized to persons authorized for distribution or where no such